

5-YEAR PARKS & RECREATION MASTER PLAN



PUBLIC PRESENTATION - MARCH 9, 2023

Introductions

DESIGNING LOCAL

Matt Leasure, AICP PLA LEED AP

Park System Planning & Public Engagement Columbus, OH





Austin Hochstetler

Parks & Recreation Programming & Management Indianapolis, IN



IDNR Five Year Plan Minimum Criteria

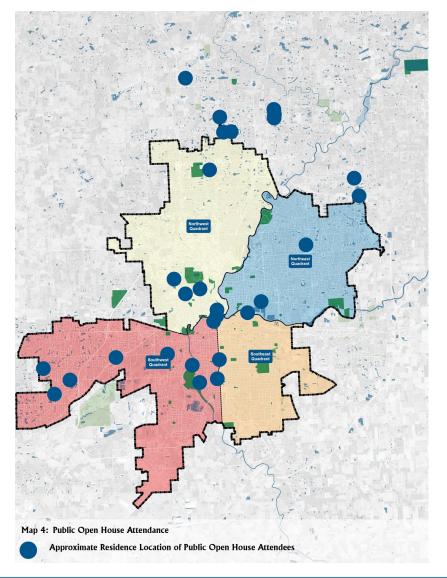
- Introduction
- Goals and Objectives
- Scoping Features
 - Natural and Landscape
 - Man-Made, Historical, and Cultural
 - Social and Economic Factors
- Supply Analysis
- Accessibility
- Public Participation
- Needs Analysis
- New/Existing Facilities Location Map

- Priorities and Strategic Action Schedule
- Park Board Approval

Process



Public Engagement Results









337

online survey responses were collected.



Goals and Objectives of the Board of Park Commissioners

- 1. CONTINUE TO MAINTAIN AND IMPROVE EXISTING PARK LANDS AND FACILITIES.
 - 1.01. Complete major projects initiatives including Foster Park.
 - 1.02. Increase the capital budget for capital improvements and maintenance.
 - 1.03. Clearly communicate the impacts of park capital improvement projects to the public.
- 2. COMPLETE A THOROUGH REVIEW OF ALL PARKS DEPARTMENT INITIATIVES, MANAGEMENT INFRASTRUCTURE, AND INITIATIVES.
 - 2.01. Complete a Comprehensive Parks and Recreation Plan that includes all departmental programs and initiatives.
- 3. DETERMINE GAPS AND IMPROVE ACCESS TO PARKS AND OPEN SPACES, RECREATIONAL AMENITIES, PROGRAMS, AND SERVICES FOR ALL RESIDENTS OF FORT WAYNE.
 - 3.01. Address gaps in access to parks and recreation facilities and services.
 - 3.02. Restore services and programs that were reduced during the Covid-19 pandemic.
 - 3.03. Continue to develop the trail system and include access from adjacent neighborhoods and other areas.
 - 3.04. Consider adding facilities to accommodate recent recreational trends.


4. CAPITALIZE ON PARKS AND RECREATION RESOURCES TO IMPROVE THE OVERALL QUALITY OF LIFE AND VITALITY OF FORT WAYNE.

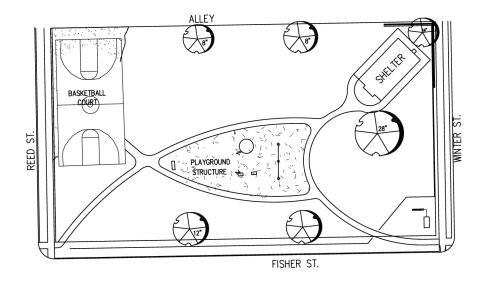
- Utilize the park system to promote the City of Fort Wayne to attract new businesses and residents.
- 4.02. Focus on completing recommendations in Cultural Landscape Reports.
- 4.03. Promote existing and add new arts & culture features within City parks and open spaces.
- 4.04. Maintain and improve the urban tree canopy.
- 4.05. Increase access to the river system.
- 4.06. Maintain and enhance cultural facilities such as theaters and pavilions.

DEVELOP THE DOWNTOWN RIVERFRONT AND COORDINATE WITH ECONOMIC DEVELOPMENT AND REVITALIZATION INITIATIVES.

- 5.01. Coordinate with strategic partners such as the Fort Wayne Downtown Improvement District and other City departments.
- 5.02. Align goals of the downtown park system with the needs of development projects.
- 5.03. Provide amenities for existing and new Downtown residents.

Parks Asset Mapping & Capital Improvements Projects





CAPITAL IMPROVEMENT PROJECTS

| Project Description | Priority Level | Cost |
|------------------------------|----------------|-------------|
| Basketball court resurfacing | 1 | \$30,000.00 |
| Fencing issues along alley | 2 | \$6,000.00 |
| Perimeter fence replacement | 2 | \$12,000.00 |
| Pavilion roof replacement | 1 | \$20,000.00 |
| Pavilion tuckpointing | 1 | \$6,000.00 |

PARK FEATURES AND AMENITIES

| Label | Feature | Description |
|-------|---------------------------|-------------|
| 1 | Bowser Park monument sign | |
| 2 | Picnic shelter | |
| 3 | Restrooms | |
| 4 | Playground structure | |
| 5 | Basketball court | |
| 6 | Pedestrian entrance | |
| 7 | Pedestrian entrance | |

Operational Investment

- Staffing Levels
 - Transition Positions
 - Staffing Standards
- Integrated Facility Management
 - GIS Coordination
 - Capital Replacement
 - Site Assessments
- Maintenance Planning
 - Maintenance Management Plan



| Metric | Fort Wayne | All Cities | 250,000- 499,999 Population Served | 1,001-3,500 Acres of Parks Maintained | Agency Budget \$10M+ |
|------------------------------|------------|------------|---|---------------------------------------|----------------------------|
| Full-Time Equivalents (FTEs) | 197.95 | 54 | 202 | 114 | 176 |
| FTEs per 10,000 Residents | 7.4 | 10.1 | 5.8 | 9.0 | 9.9 |

Additional Strategic Areas

- GIS Management and Integration
 - Lifecycle Management
 - Condition Assessments
 - Warranties
 - Updated Point Data
 - Mobile Technology
- Level of Service
 - ✓ Cell Phone Data



- Additional Funding Sources
 - Land Leases on Park Property
 - Naming Rights
 - Sponsorships



- Land Acquisition
 - Dependent Upon Staffing
 - Need in Northeast



- Site Planning
 - Neighborhood Master Plans







Questions/Discussion

