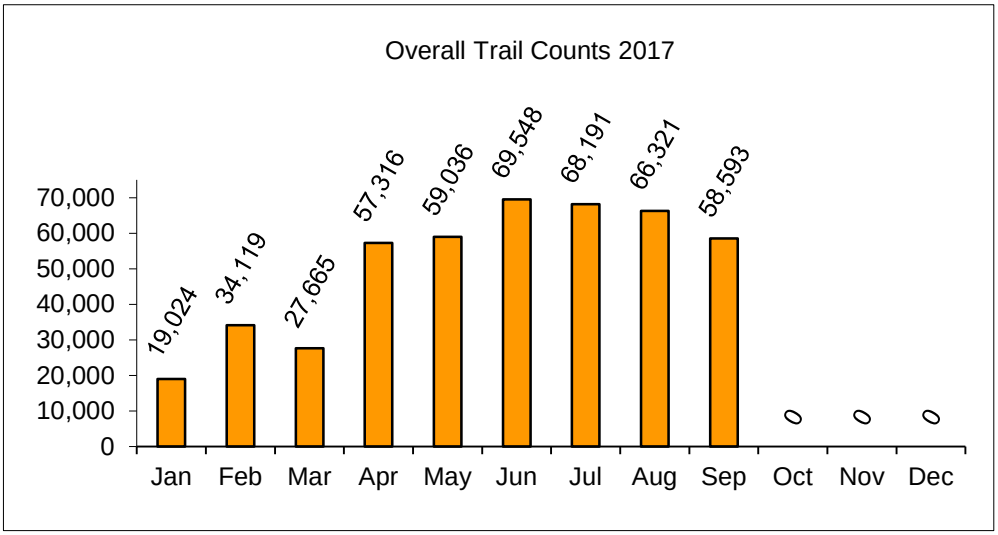
Overall Trail Counts 2017
70,000
60,000
50,000
40,000
30,000
20,000
10,000
0
19,024
34,119
27,665
57,316
59,036
69,548
68,191
66,321
58,593
0
0
0
Jan
Feb
Mar
Apr
May
Jun
Jul
Aug
Sep
Oct
Nov
Dec

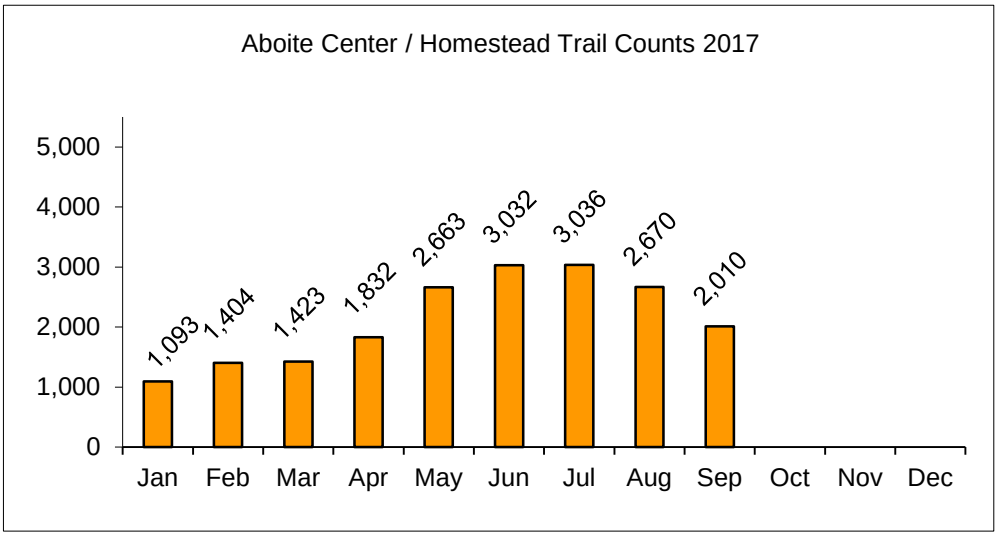
Aboite Center / Homestead Trail Counts 2017
5,000
4,000
3,000
2,000
1,000
0
1,093
1,404
1,423
1,832
2,663
3,032
3,036
2,670
2,010
Jan
Feb
Mar
Apr
May
Jun
Jul
Aug
Sep
Oct
Nov
Dec

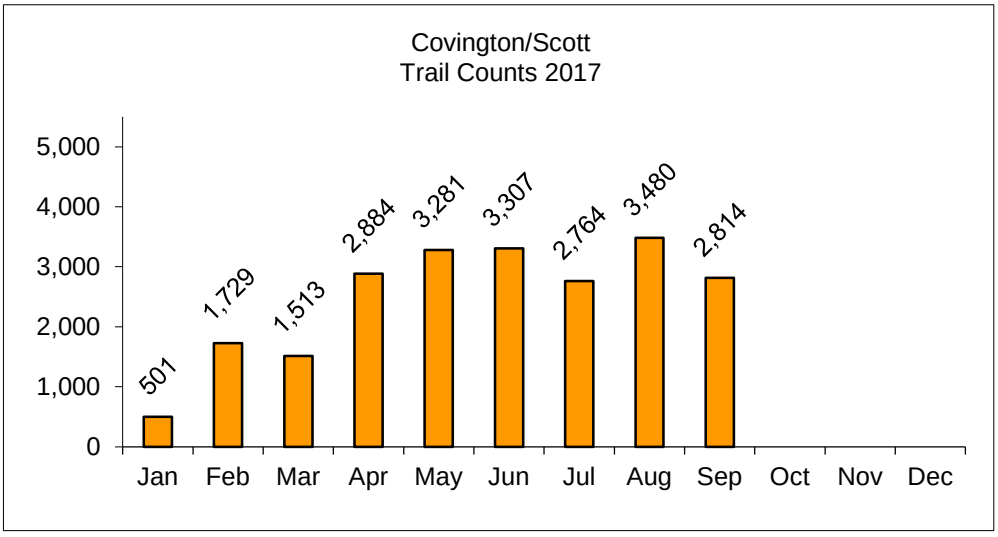
Covington/Scott
Trail Counts 2017
5,000
4,000
3,000
2,000
1,000
0
501
1,729
1,513
2,884
3,281
3,307
2,764
3,480
2,814
Jan
Feb
Mar
Apr
May
Jun
Jul
Aug
Sep
Oct
Nov
Dec

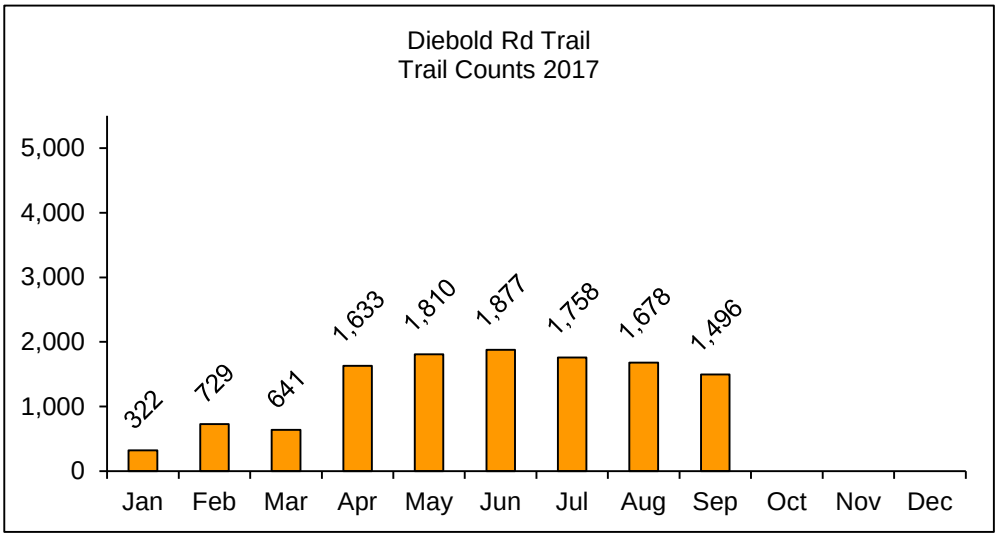
Diebold Rd Trail
Trail Counts 2017
5,000
4,000
3,000
2,000
1,000
0
322
729
641
1,633
1,810
1,877
1,758
1,678
1,496
Jan
Feb
Mar
Apr
May
Jun
Jul
Aug
Sep
Oct
Nov
Dec

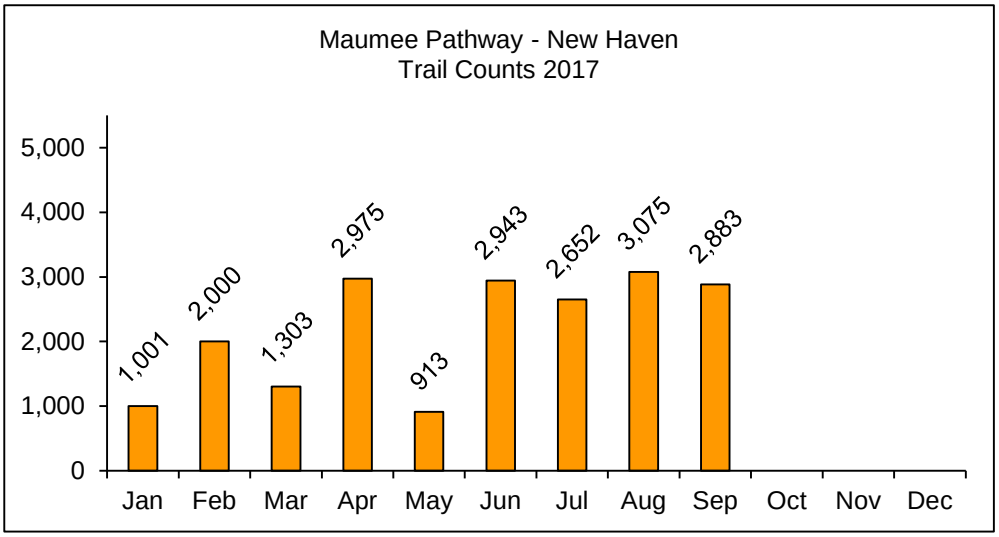
Maumee Pathway - New Haven
Trail Counts 2017
5,000
4,000
3,000
2,000
1,000
0
1,001
2,000
1,303
2,975
913
2,943
2,652
3,075
2,883
Jan
Feb
Mar
Apr
May
Jun
Jul
Aug
Sep
Oct
Nov
Dec

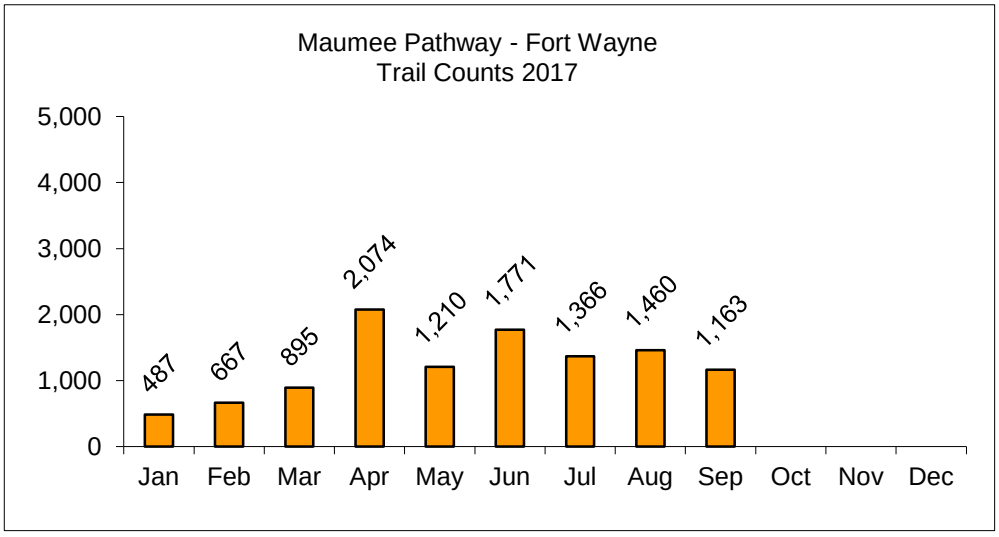
Maumee Pathway - Fort Wayne
Trail Counts 2017
5,000
4,000
3,000
2,000
1,000
0
487
667
895
2,074
1,210
1,771
1,366
1,460
1,163
Jan
Feb
Mar
Apr
May
Jun
Jul
Aug
Sep
Oct
Nov
Dec

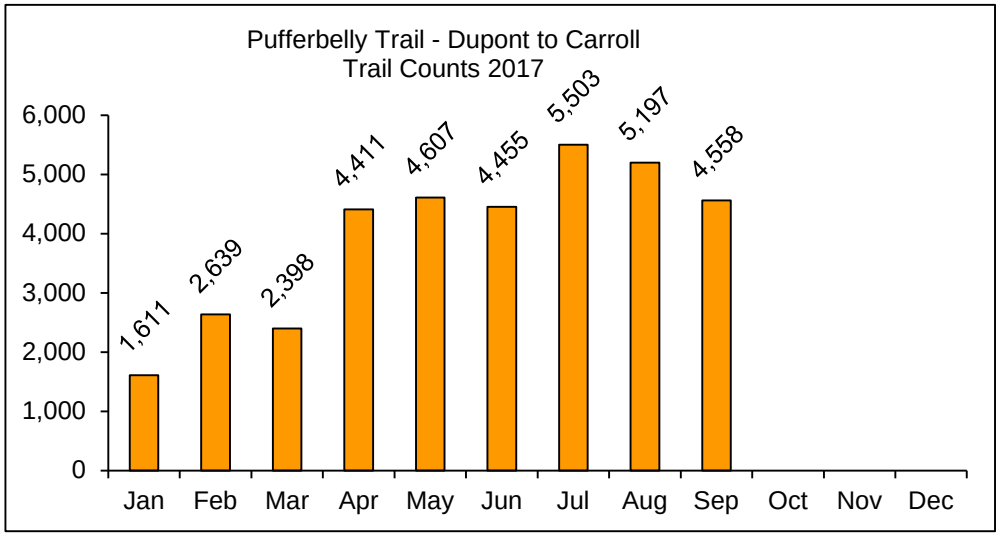
Pufferbelly Trail - Dupont to Carroll
Trail Counts 2017
6,000
5,000
4,000
3,000
2,000
1,000
0
1,611
2,639
2,398
4,411
4,607
4,455
5,503
5,197
4,558
Jan
Feb
Mar
Apr
May
Jun
Jul
Aug
Sep
Oct
Nov
Dec

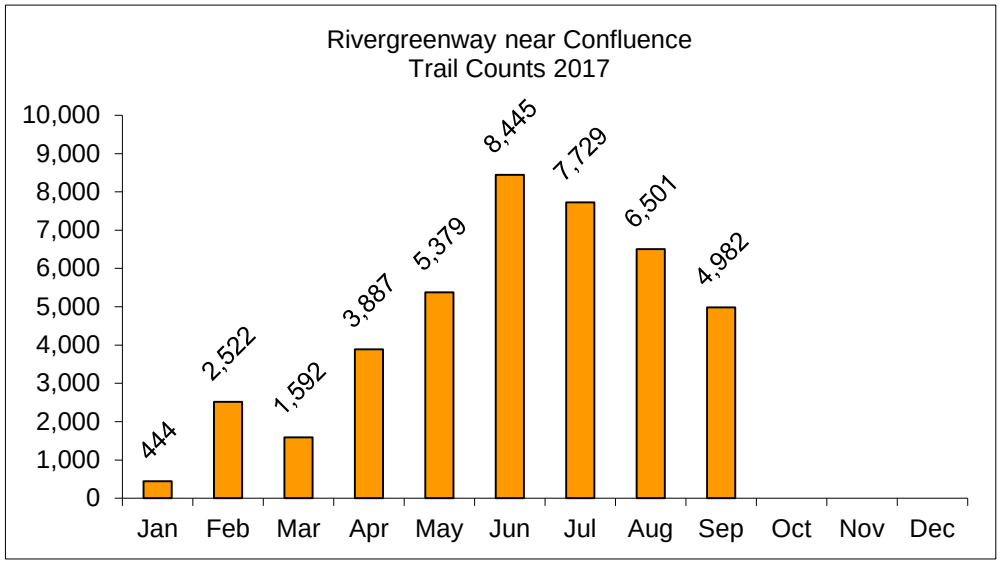
Rivergreenway near Confluence
Trail Counts 2017
10,000
9,000
8,000
7,000
6,000
5,000
4,000
3,000
2,000
1,000
0
444
2,522
1,592
3,887
5,379
8,445
7,729
6,501
4,982
Jan
Feb
Mar
Apr
May
Jun
Jul
Aug
Sep
Oct
Nov
Dec

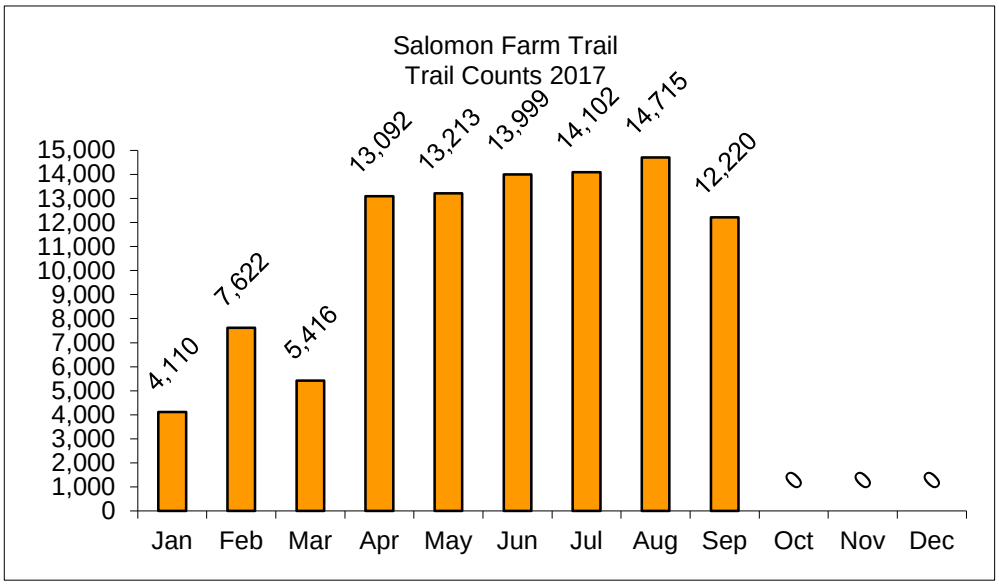
Salomon Farm Trail
Trail Counts 2017
15,000
14,000
13,000
12,000
11,000
10,000
9,000
8,000
7,000
6,000
5,000
4,000
3,000
2,000
1,000
0
4,110
7,622
5,416
13,092
13,213
13,999
14,102
14,715
12,220
0
0
0
Jan
Feb
Mar
Apr
May
Jun
Jul
Aug
Sep
Oct
Nov
Dec

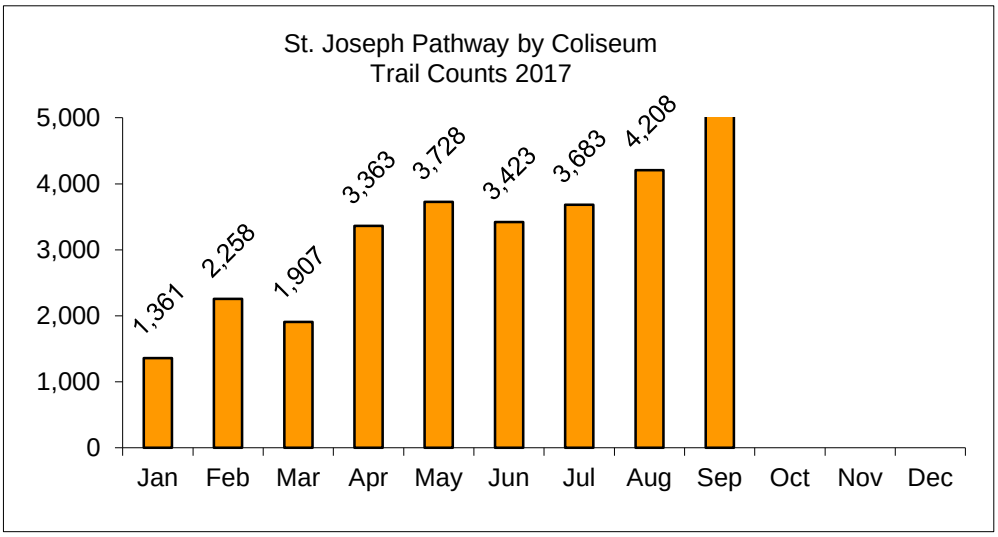
St. Joseph Pathway by Coliseum
Trail Counts 2017
5,000
4,000
3,000
2,000
1,000
0
1,361
2,258
1,907
3,363
3,728
3,423
3,683
4,208
Jan
Feb
Mar
Apr
May
Jun
Jul
Aug
Sep
Oct
Nov
Dec

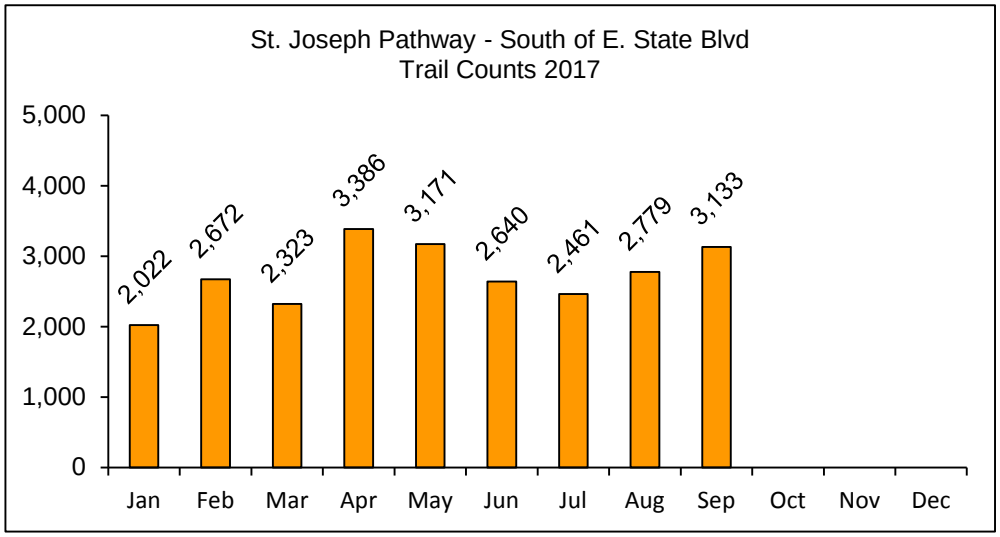
St. Joseph Pathway - South of E. State Blvd
Trail Counts 2017
5,000
4,000
3,000
2,000
1,000
0
2,022
2,672
2,323
3,386
3,171
2,640
2,461
2,779
3,133
Jan
Feb
Mar
Apr
May
Jun
Jul
Aug
Sep
Oct
Nov
Dec

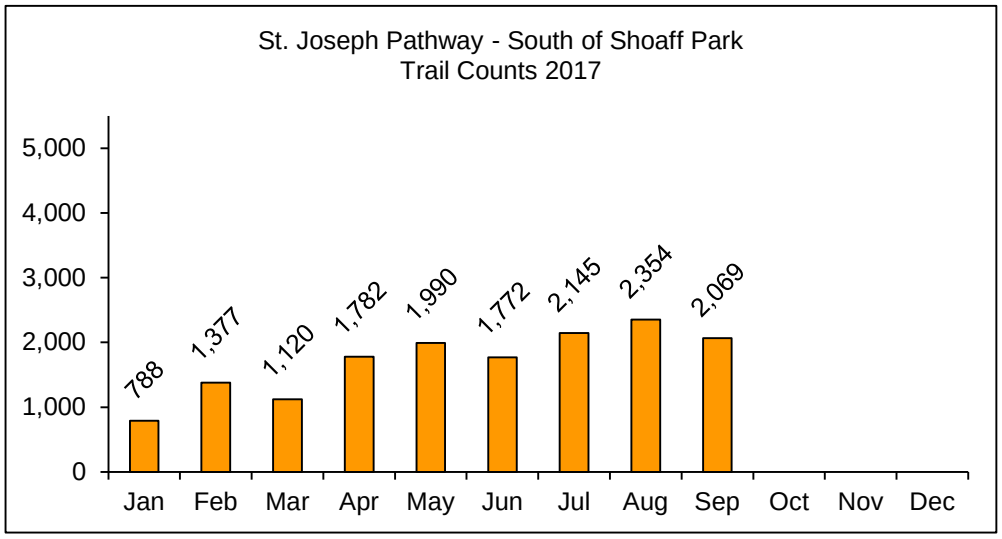
St. Joseph Pathway - South of Shoaff Park
Trail Counts 2017
5,000
4,000
3,000
2,000
1,000
0
788
1,377
1,120
1,782
1,990
1,772
2,145
2,354
2,069
Jan
Feb
Mar
Apr
May
Jun
Jul
Aug
Sep
Oct
Nov
Dec

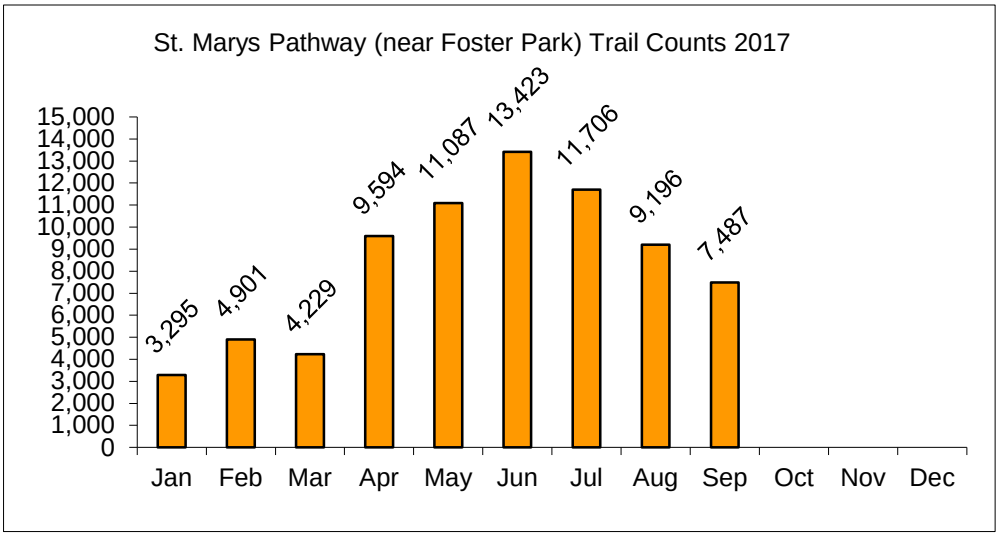
St. Marys Pathway (near Foster Park) Trail Counts 2017
15,000
14,000
13,000
12,000
11,000
10,000
9,000
8,000
7,000
6,000
5,000
4,000
3,000
2,000
1,000
0
3,295
4,901
4,229
9,594
11,087
13,423
11,706
9,196
7,487
Jan
Feb
Mar
Apr
May
Jun
Jul
Aug
Sep
Oct
Nov
Dec

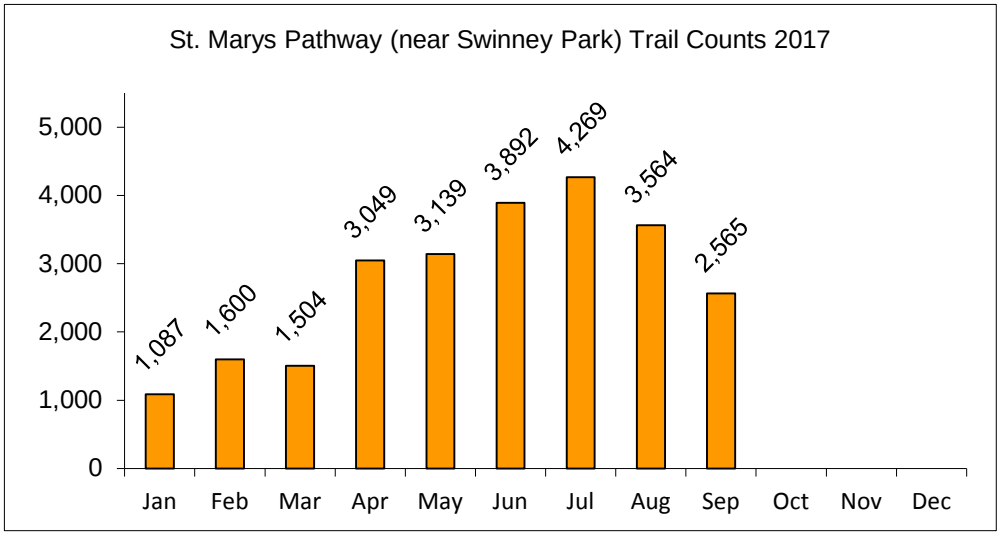
St. Marys Pathway (near Swinney Park) Trail Counts 2017
5,000
4,000
3,000
2,000
1,000
0
1,087
1,600
1,504
3,049
3,139
3,892
4,269
3,564
2,565
Jan
Feb
Mar
Apr
May
Jun
Jul
Aug
Sep
Oct
Nov
Dec

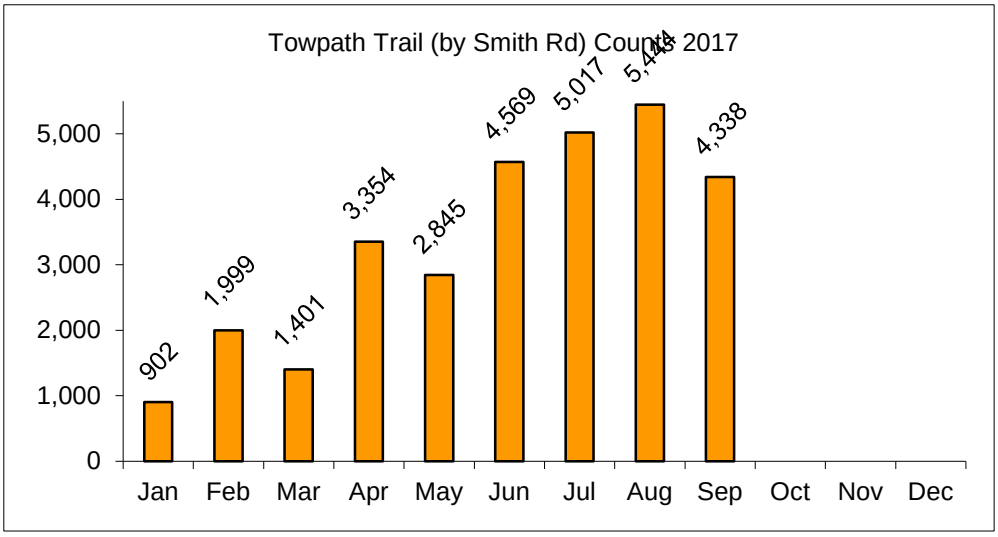
Towpath Trail (by Smith Rd) Counts 2017
5,000
4,000
3,000
2,000
1,000
0
902
1,999
1,401
3,354
2,845
4,569
5,017
5,443
4,338
Jan
Feb
Mar
Apr
May
Jun
Jul
Aug
Sep
Oct
Nov
Dec